WHY WATERLOO?



Catharine Gerhard Market Development Manager







WATERLOO "DID YOU KNOW" FACT 1










"This is an amazing place. There is so much depth here in math, hackers, entrepreneurs." **Tobias Lutke** CEO & Co-founder, Shopify



TORONTO-WATERLOO CORRIDOR: 2ND LARGEST TECH CORRIDOR & FINANCIAL CENTRE IN NORTH AMERICA

- Toronto-Waterloo Tech Corridor has 10,000 tech companies and 300,000 tech workers
- Waterloo is 86 km (53 miles) from Toronto Pearson International Airport - 1 Hour
- Waterloo has 600,000+ people and is the Fastest Growing Population in all of Canada!





WATERLOO BRAND: TECH TALENT & INNOVATION

There's a reason the Waterloo brand is synonymous with tech – this is a true tech hub.

GLOBAL

- **#1** for corporate innovation lab density
- **#1** highest concentration of mathematical and computer science talent
- #2 for startup density





CANADA

#1 for tech talent quality (Canada)#1 for venture capital per capita (Canada)


NORTH AMERICA

- **#1** for research output per capita (North America)
- **#1** for % of workforce in high tech (North America)
- **#3** fastest growing opportunity market (North America)

PROBLEM: FINDING THE RIGHT ECOSYSTEM



TECH COMMUNITY POWERHOUSE



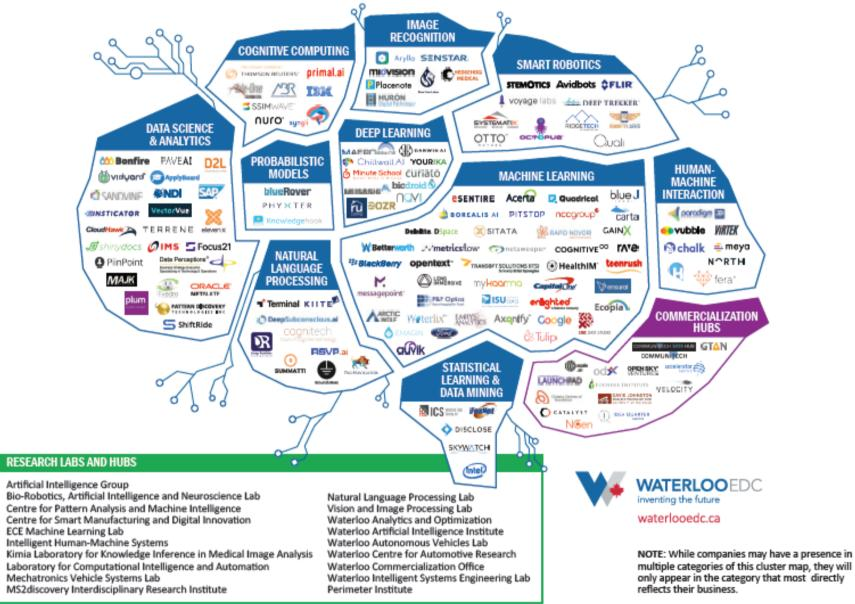




WORLD-CLASS CLUSTERS







BRAZILIAN TESTAMONIALS

Why Canada and Waterloo?

- Forca de trabalho altamente qualificada
- Ecossistema do inovacao bastante dinamico
- Oportunidades de parceria
- Apoio do Governo
- Fomos muito bem reciebidos!

Alexandre Pinto
Director of Innovation and
Business Development, Matera



"A big part of remaining in the Waterloo region is because there's talent here, talent that's comparable to what you could find in Silicon Valley... And if we find talent elsewhere in the world, we can also bring them here."

FAIRE

Marcelo CortesCTO, Faire

WATERLOO "DID YOU KNOW" FACT 2

BARN-RAISING & COLLABORATION IS IN OUR DNA










PROBLEM: FINDING THE RIGHT TALENT



A HIGH-QUALITY EXPERIENCED WORKFORCE

Highest quality tech talent in Canada

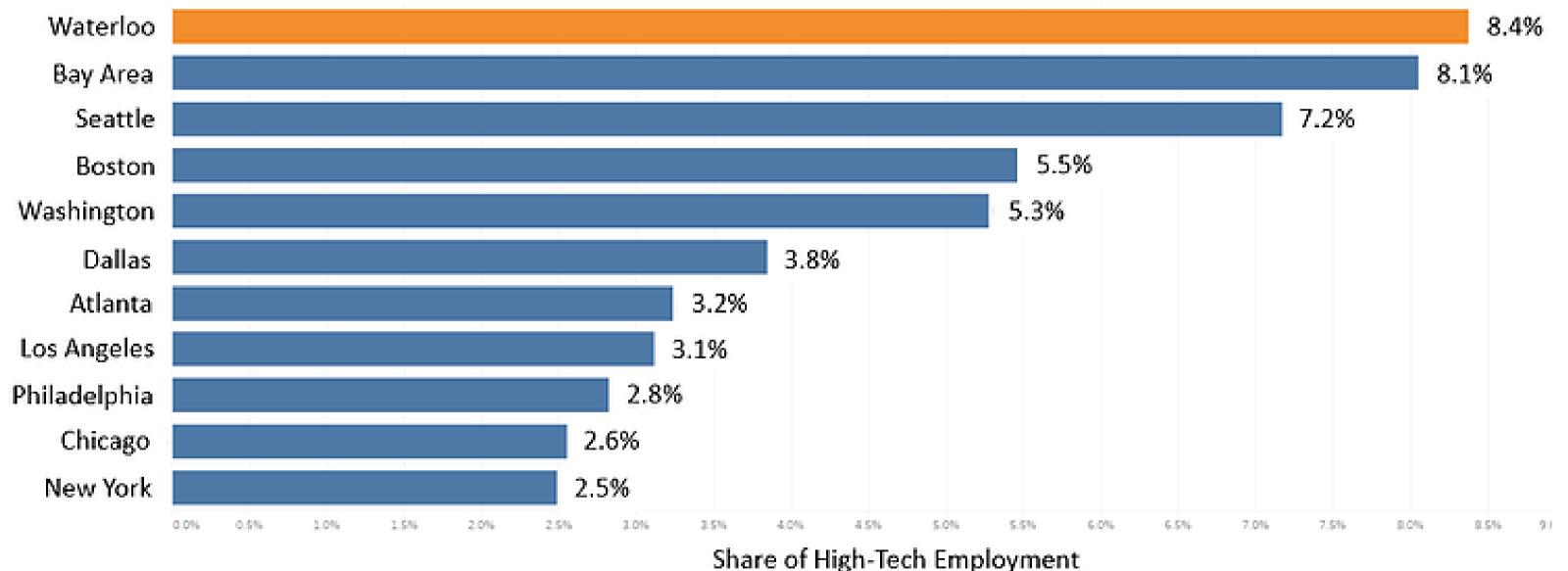


Source: Statistics Canada LFS (NOCs) April 2019, U.S. News & World Report, CBRE Labor Analytics, CBRE Research, 2019.



HIGHER TECH TALENT DENSITY THAN AMERICA'S TOP 10 LABOUR POOLS

Share of High-Tech Employment by Region (2016)



Notes: Employment indicators exclude self-employed. Brookfield Institute's definitions of tech industries are used for this analysis. Sources: Statistics Canada, 2016 Census; U.S. Bureau of Labour Statistics, Quarterly Census of Employment and Wages; Brookfield Institute, "The State of Canada's Tech Sector" (2016).

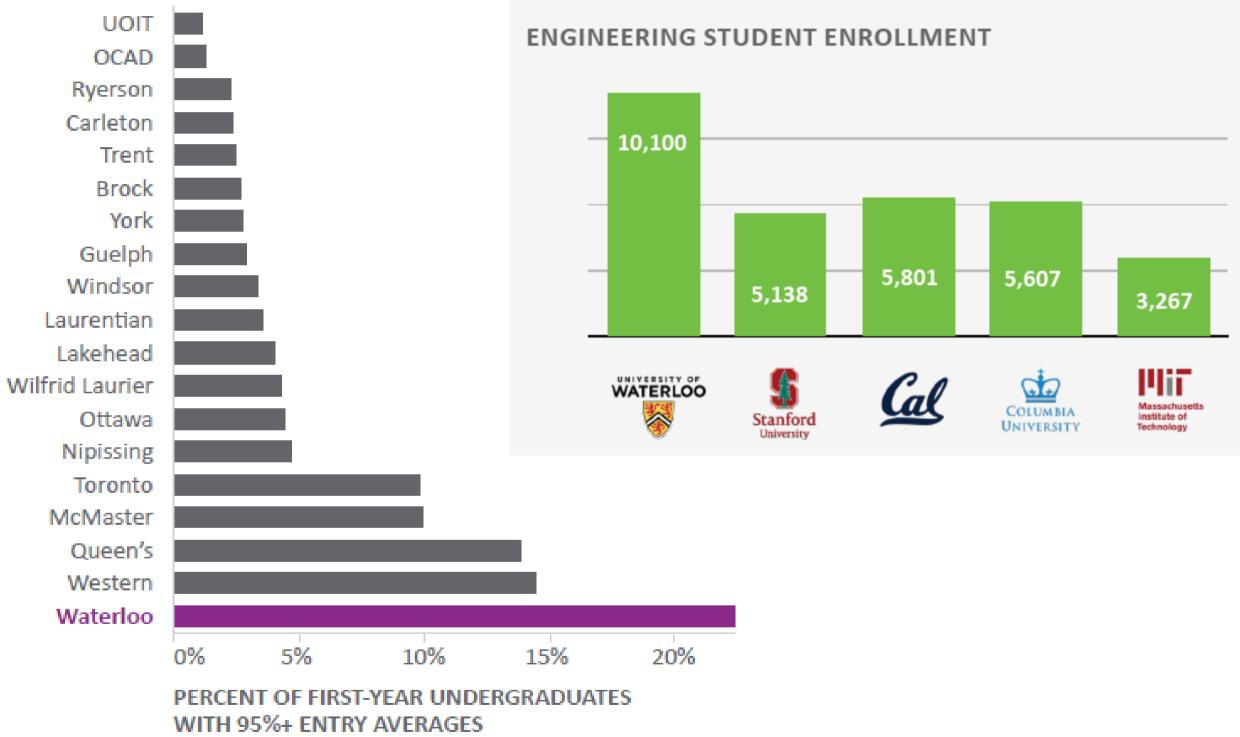


TALENT PIPELINE - HIGH QUALITY, LARGE, WORK-READY

"The talent pipeline here is world-class quality with better costs, retention rates and collaborative culture than anywhere else in North America."

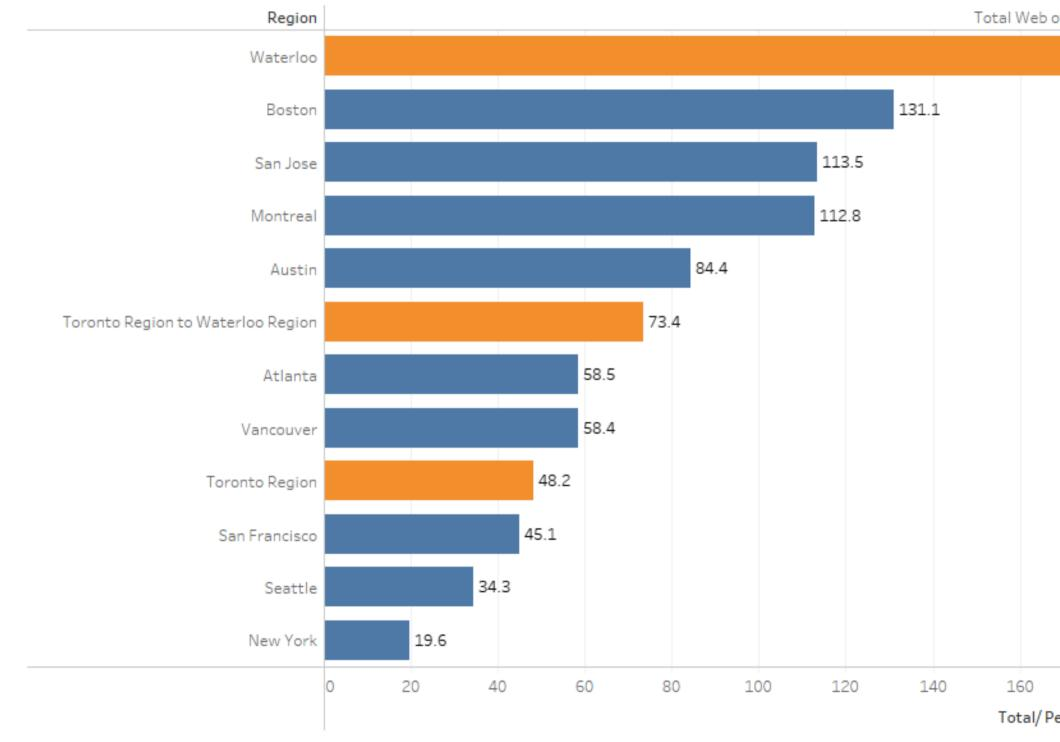
Google

 Steve Woods Senior Engineering Director and Site Lead, Google Canada





RESEARCH OUTPUT – 2-3X HIGHER PER CAPITA THAN OTHER MAJOR NORTH AMERICAN RESEARCH HUBS





Total Web of Science Documents

								324.6		
								-		
18	30 20	00 22	20 24	10 26	50 28	30 30	0 320	340		
er 100,0	r 100,000 people \Xi									

WATERLOO "DID YOU KNOW" FACT 3





HOME TO THE WORLD'S SECOND LARGEST OKTOBERFEST (700,000+ ATTENDEES)

PROBLEM SOLVED



 \checkmark







CONTACT ME FOR MORE INFORMATION



Catharine Gerhard Market Development Manager Catharine.gerhard@waterlooedc.ca 519.498.8842 1.866.233.5133 ext. 200

waterlooedc.ca





in 🕞 🔰 /Waterloo EDC